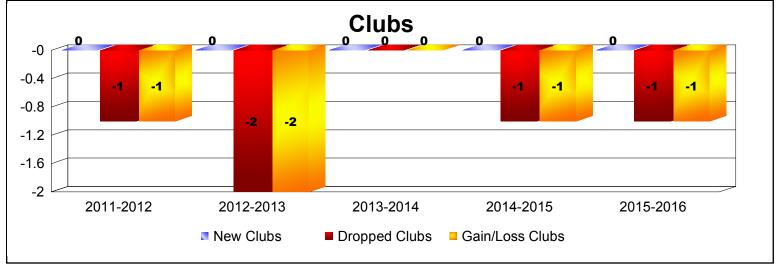
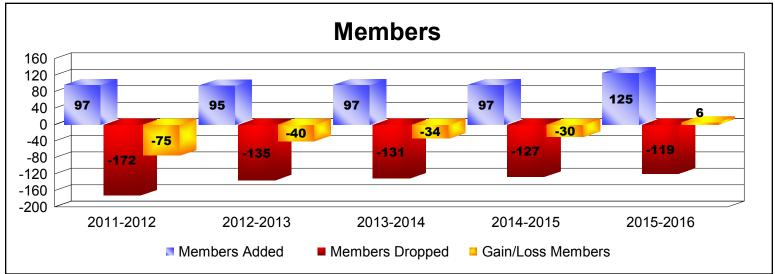
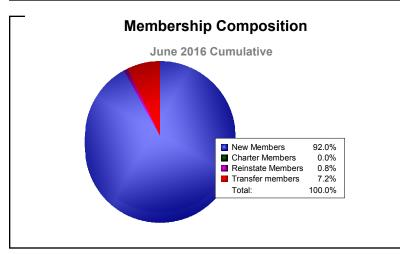
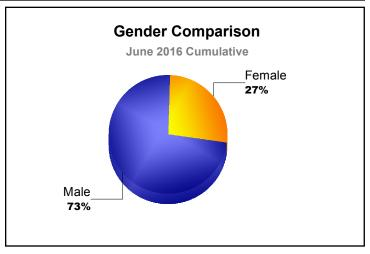
District 20 Y1 As of June 2016 Cumulative

Year	New Clubs	Dropped Clubs	Gain/ Loss Clubs	New Members	Charter Members	Reinstate Members	Transfer Members	Total Member Added	Total Members Dropped	Gain/ Loss Members
2011-2012	0	-1	-1	90	0	6	1	97	-172	-75
2012-2013	0	-2	-2	90	0	1	4	95	-135	-40
2013-2014	0	0	0	90	0	5	2	97	-131	-34
2014-2015	0	-1	-1	89	0	1	7	97	-127	-30
2015-2016	0	-1	-1	115	0	1	9	125	-119	6
Average	0	-1	-1	95	0	3	5	102	-137	-35









MBR0065 Page 1 of 1 9/15/2016 10:41:29AM